# TIM





Interchangeability
Versatility
Durability
Integration

# LINTRA® PLUS ADVANTAGE





# >> LINTRA® PLUS

# RELIABLE, DURABLE & PROVEN



LINTRA® Plus builds on the well-proven reputation of Norgren's existing LINTRA® series. Optimised to offer maximum operational versatility and cost-effective actuation in a space saving design, LINTRA® Plus provides high performance, combined with absolute reliability.









# >> REPUTATION PLUS

The new Norgren LINTRA® Plus combines all the features you have come to expect with Norgren's existing LINTRA® series:

Plus - Higher load capacity from improved piston design

Plus - Lower static and dynamic friction levels

Plus - Universal mounting grooves on profile

Plus - Single ended and alternative porting options

Plus - Improved dust protection across the whole range

Rodless LINTRA® cylinders are suitable for use in a wide variety of industry sectors. The cost-effective LINTRA® Plus provides the machine design engineer with a high degree of versatility and flexibility due to its alternative guiding systems.

Utilised in numerous mechanical engineering applications, such as:

» Lifting/Lowering

» Feeding/Guiding

» Pick & Place

» Sorting

» Filling

» Spraying

» Cutting

Lintra Plus is ideal for inclusion in these sectors:

» Automotive

» Material Handling

» Machine Tool

» Paper & Packaging

» Wood Processing


» Textiles

» Food Processing & Packaging









# >> VERSATILITY PLUS

The LINTRA® Plus offers a standardised series, capable of carrying medium to heavy loads or simply transmitting motion to a machine function for maximum design versatility.

### THE SERIES HAS FOUR VARIANTS:

01 M/146000 - Internal guiding


02 M/146100 - External guiding

03 M/146200 - Precision roller guiding

04 M/146200/P - Precision caged ball linear motion guiding

All versions feature integral pneumatic cushioning, large enough to deal with most applications. Add external shock absorbers for extreme conditions.

See details on page 9



# INTEGRATION PLUS

New weight-saving aluminium profile can be directly integrated into your machine. Universal mounting grooves enables direct mounting of the LINTRA® Plus onto proprietary machine building systems and simple attachment of many other components or accessories.

# DURABILITY PLUS

Polyurethane piston seals and precision extruded aluminium profile mean that the new LINTRA® Plus offers long life. New wiper seal and cover strip design on all guide system options prevent dirt ingress.

# INTERCHANGEABILITY PLUS

LINTRA® Plus is fully interchangeable with the long established Norgren LINTRA® enabling you to replace existing LINTRA® cylinders with LINTRA® Plus without the need for any machine modifications.











### M/146000 "INTERNAL GUIDING"

Basic cylinder with internal guiding for light to medium loads

- » New closer mechanism reduces friction for smoother movement
- » New wiper seal and cover strip design provides dust protection as standard
- » New piston design provides 10% higher load capacity than the existing LINTRA®



### M/146100 "EXTERNAL ADJUSTABLE GUIDING"

Based on the internal guide LINTRA® Plus, this variant offers...

- » Polyethylene bearings to offer increased load capacity
- » Pre-set and ready to use external guiding
- » Universal mounting grooves and location holes on the guiding bridge



### M/146200 "PRECISION ROLLER GUIDING"

Based on the internal guide LINTRA® Plus, this variant offers...

- » Precision roller guides for medium to high loads
- » Hardened steel V-rails embedded in the LINTRA® Plus profile for smooth and precise motion
- » Location holes on the guiding bridge



### M/146200/P "PRECISION CAGED BALL LINEAR MOTION GUIDING"

Based on the internal guide LINTRA  $^{\! \circ}$  Plus, this variant offers...

- » A bolt-on guiding system for greater accuracy and higher loads
- » Flexible mounting kit allows integration of customers preferred guiding system
- » Rail system specially dust protected and lubricated

Refer to page 10 for loading information








- 1 New wiper seal design provides dust ingress protection across the complete range offering smoother operation and increased cylinder life
- 2 New closer mechanism reduces friction in the carriage assembly resulting in smoother movement
- Advanced strip divider gives better running performance
- 3b Integral wear ring provides additional support and increases load carrying capacity
- 4 Universal mounting grooves allow simple and positive integration into machine design
- **5** Centre support mounting provides support for long stroke applications
- 6 Multiple porting as standard on all LINTRA® Plus models
- Sophisticated strip fixing enables the seal to be replaced without the need for tools
- Patented sealing system using a geometric labyrinth seal prevents dust ingress, increases cylinder life and offers smoother operation
- New reduced weight aluminium profile allows for direct integration into the machine design
- 10 Port identification showing carriage direction



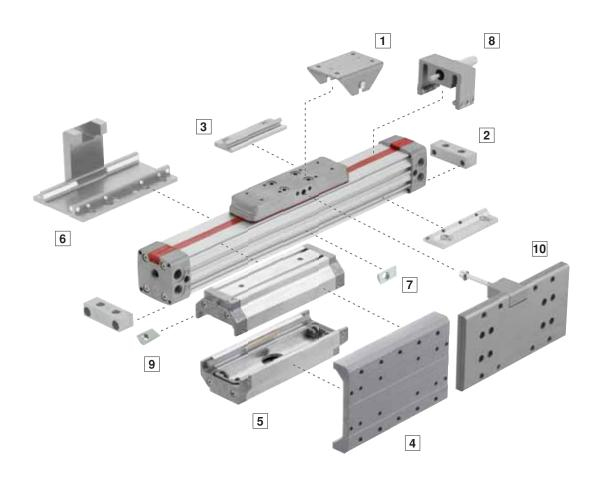








# >>> LINTRA® **PLUS**MOUNTINGS AND ASSEMBLY KITS



### HIGH FLEXIBILITY COMPLEMENTED BY A WIDE RANGE OF MOUNTINGS AND SSEMBLY KITS:

- 1 SWINGING BRIDGE MOUNTING
- 2 FOOT MOUNTING
- 3 CENTRE SUPPORT MOUNTING
- 4 SIDE MOUNTING PLATE
- 5 | SECONDARY CARRIAGE (FREE CARRIAGE)

- 6 CARRIAGE MOUNTING PLATE
- **7** GROOVE KEY
- 8 ADJUSTABLE STOP (Ø32 AND 40 mm)
- 9 GROOVE KEY FOR GUIDING BRIDGE
- 10 ASSEMBLY KIT FOR CAGED BALL LINEAR MOTION GUIDE

# >> DEDICATED LINTRA® PLUS RESOURCE

**CENTRE** 

Visit www.norgren.com

FOR » Selection software

- » Data sheets
- » 2D/3D CAD
- » and lots more



# LINTRA® PLUS LOADING VALUES

### LOADING VALUES FOR LINTRA® CYLINDERS

The values given in the equation below show the force in the directions Fy and Fz and the maximum moments Mx, My and Mz. All values are applicable for speeds up to 0,2 m/s. A requirement for using these values is a smooth movement of the mass over the whole stroke length of the cylinder. The reference point from which the movement for all cylinders should be calculated is the centre line of the piston.

### TOTAL LOADS

When a LINTRA® cylinder has to take several loads and moments an additional calculation is necessary using the following formula:

$$\frac{Mx}{Mx max} + \frac{My}{My max} + \frac{Mz}{Mz max} + \frac{Fy}{Fy max} + \frac{Fz}{Fz max} < 1$$

For speeds up to 2 m/s please use our calculation programme LINTRA® - Pneucalc. Available as a free download on the Norgren Home page



	_	M/146000			
Ømm	⊢y (N)	Fz (N)	Mx (Nm)	My (Nm)	Mz (Nm)
32	165	500	3	33	10
40	330	990	6,5	84	24
50	440	1320	11	120	35



M/146100					
Fy, Fz	Mx	My, Mz			
(N)	(Nm)	(Nm)			
780	17	43			
1600	39	110			
2000	65	160			



M/146200						
Fy Fz		Mx	My, Mz			
(N)	(N)	(Nm)	(Nm)			
780	1560	25	64			
1500	3000	58	160			
2000	4000	97	240			



M/1462	00/P		
Fy	Fz	Mx	My, Mz
(N)	(N)	(Nm)	(Nm)
4000	4000	64	400
4000	4000	64	400
8000	8000	180	800







# >> LINTRA® PLUS TECHNICAL DATA

### TECHNICAL DATA

Medium: Compressed air, filtered, lubricated or non-lubricated

Operating Pressure: 1 to 8 bar

Operating Temperature: -30°C to +80°C max.

(Consult our Technical Service for use below +2°C)

Cylinder Diameter: 32, 40, 50 mm

Speed: Up to 2m/s; Special variants for low or high speed on request

Strokes: Made to order

Maximum Strokes Standard: Ø 32 and 40 mm = 8500 mm Ø 50 mm = 8000 mm

Maximum Strokes M/146200/P: Ø 32 and 40 mm = 1500 mm Ø 50 mm = 2600 mm

### MATERIAL

Pressure die cast aluminium End cover, cover, guiding bridge, carriage and closer

Anodised aluminium alloy Yoke, guiding bridge, carriage and profile

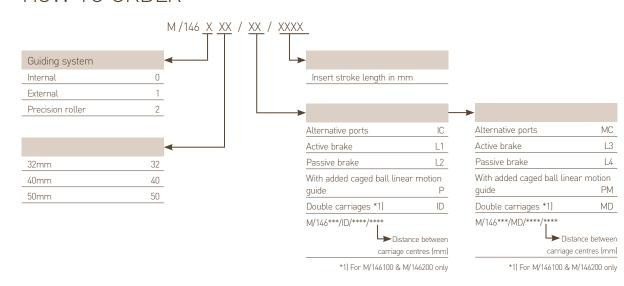
Polyurethane Sealing strip, piston seal, wiper

Polyamide Cover strip
Nitrile rubber Seals

### ALTERNATIVE CYLINDER

ATEX version (II 2G T4, II 3D T4) on request

# HOW TO ORDER



### **AUSTRALIA**

Tel: +61 3 921 30 800 Fax: +61 3 921 30 890 enquiry@norgren.com.au

### **AUSTRIA**

Tel: +43 22 36 63 520 Fax: +43 22 36 63 520 20 enquiry@at.norgren.com

### **BELGIUM & LUXEMBURG**

Tel: +32 2 333 44 11 Fax: +32 2 333 44 88 enquiry@be.norgren.com

### **BRAZIL**

Tel: +55 11 5698 4000 Fax: +55 11 5698 4001/4015 vendas@norgren.com.br

### CHINA

Tel: +86 21 64 85 69 09 Fax: +86 21 64 95 60 42 info@norgren.com.cn

### CROATIA

Tel: +386 4 5317550 Fax: +386 (64) 7000949 info@si.norgren.com

### CZECH REPUBLIC & SLOVAKIA

Tel: +420 465 612 879 Fax: +420 465 612 908 info@cz.norgren.com

### DENMARK

Tel: +45 44 91 41 66 Fax: +45 44 91 15 60 norgren@norgren.dk

### FINLAND

Tel: +358 95 712 140 Fax: +358 95 712 1440 arki@norgren.fi

### FRANCE

Tel: +33 1 60 05 92 12 Fax: +33 1 60 06 08 52 norgren@norgren.fr

### **GERMANY**

Tel: +49 2802 49–0 Fax: +49 2802 49356 info@norgren.de

### HONG KONG

Tel: +852 2492 7608 Fax: +852 2498 5878 enquiry@norgren.com.hk

### HUNGARY

Tel: +36 1 284 9000 Fax: +36 1 284 8980 info@norgren.hu

### INDIA

Tel: +91-120-3089500 Fax: +91-120-3089700 enquiry@norgren.co.in

### IRELAND

Tel: +353 1 8300 288 Fax: +353 1 8300 082 norgren@indigo.ie

### ΙΤΔΙ Υ

Tel: +39 039 60 631 Fax: +39 039 60 63 301 info@norgrenitalia.it

### JAPAN

Tel: +81 6 6876 8913 Fax: +81 6 6876 8929 toiawase@norgren.co.jp

### MALAYSIA

Tel: +60 3 5121 9255 Fax: +60 3 5121 2889 enquiry@norgren.com.my

### MEXICO

Tel: +52 55 1500 64 00 Fax: +52 55 1500 64 30 neumatica@norgren.com.mx

### NETHERLANDS

Tel: +31 20 6822751 Fax: +31 20 6820983 enquiry@nl.norgren.com

### NEW ZEALAND

Tel: +64 9 579 0189 Fax: +64 9 526 3398 enquiry@norgren.co.nz

### **NORWAY**

Tel: +47 67 90 82 01 Fax: +47 67 97 06 24 norgren@norgren.no

### POLAND

Tel: +48 22 518 9530 Fax: +48 22 518 9531 biuro@pl.norgren.com

### ROMANIA

Tel: +40 (0) 21 316 1323 Fax: +40 0) 21 316 1323 office@norgren.ro

### RUSSIA

Tel: +7 495 911-91-41 sales@norgren-imi.ru

### SINGAPORE

Tel: +65 6862 1811 Fax: +65 6862 1916/7 enquiry@sg.norgren.com

### SLOVENIA

Tel: +386 4 531 7550 Fax: +386 4 531 7555 info@si.norgren.com

### SPAIN

Tel: +34 93 748 9800 Fax: +34 93 783 0838 norgren@norgren.es

### **SWEDEN**

Tel: +46 40 59 51 00 Fax: +46 40 49 50 90 info@norgren.se

### SWITZERLAND

Tel: +41 71 973 82 00 Fax: +41 71 973 82 01 norgren@norgren.ch

### TAIWAN

Tel: +886 33162673 Fax: +886 33162910 enquiry@norgren.com.tw

### UK

Tel: +44 1543 265 000 Fax: +44 1543 265 811 enquiry@uk.norgren.com

### IICA

Tel: +1 303 794 2611 Fax: +1 303 798 4856 inquiry@usa.norgren.com

Supported by distributors worldwide

www.**norgren**.com

The Roundel, Norgren' and 'IMI' are registered trade marks © IMI Norgren Limited 2007. Due to our policy of continuous development, Norgren reserve the right to change specifications without prior notice.\*\*

z7002 EN/06/07



